Please note that not all pages are included. This is purposely done in

Please note that not all pages are included. This is purposely done in order to protect our property and the work of our esteemed composers.

If you would like to see this work in its entirety, please order online or

call us at 800-647-2117.

#### PERFORMANCE NOTES FOR THE PIANIST

#### USING A GRAND PIANO

A grand piano is required because of the use of interior effects which cannot be executed successfully on an upright or spinet piano. Childs Play was composed on and for a Steinway Model L, and an exact execution of many of the interior effects called for can best be produced on a Steinway Model L or a grand piano with identical or almost identical interior configurations, such as a Steinway Model M or S or Mason & Hamlin Model A. However, even where the interior configuration of a grand is markedly different from the model here used, a pianist with ingenuity can execute the interior effects called for without much compromising the composer's intentions.

#### BRACE BAR DIVISIONS

The horizontal metal bracing bars divide a grand piano of the models indicated into the following sections, here identified by Roman numerals. The lowest and highest notes playable in each section are detailed.



The Roman numerals which identify these sections are employed throughout the score.

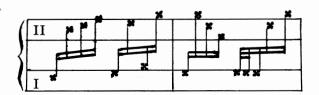
### NOTATION OF INTERIOR MUSIC

Three types of notation are used for the execution of the interior piano music.

#### 1) MUSIC OF DEFINITE PITCH

Indicated by standard noteheads in the appropriate clef with the necessary performance instructions (see the last measure). To "locate" the exact note, either depress the key in advance, raising the damper, or chalkmark the damper.

- 2) MUSIC OF APPROXIMATE PITCH
  Indicated by square notes with standard clefs. One should attempt to play as closely as possible to the pitches indicated (see the first two measures).
- Indicated by x-head notes  $\otimes \otimes \times \times$  on a "hollow staff" of two lines. The upper and lower lines represent the upper and lower limits of ranges of the brace bar sections. Instead of a clef, the appropriate Roman numeral has been employed between the "hollow staff" lines. Thus, for example, the following measures (p. 6, mm. 3-4) notated:



# could be played approximately:



#### SPECIAL SYMBOLS

- ♦ ''harmonics''; depress key silently and hold.
  - (h)

    white key cluster

    (b)

    black key cluster
  - pluck string with finger.
  - pluck string with thumbnail or plectrum.
  - pluck string with fingernail, or glissando with back of fingernail.

Ordinario: return to normal execution.



# SPECIAL REQUIREMENTS

The following percussion beaters are required by the pianist for performance:

- A hard xylophone mallet (solid plastic or nylon, e.g., Leedy & Ludwig #1740).
- A medium hard xylophone mallet with plastic or rubber head, and wooden or rattan shaft, e.g., Musser M-3.
- A wooden pencil with eraser tip on end.
- A soft plastic kitchen spatula or paddle.
- A plectrum or guitar pick, if fingernails are too short (see score).
- A snare drummer's wire brush.

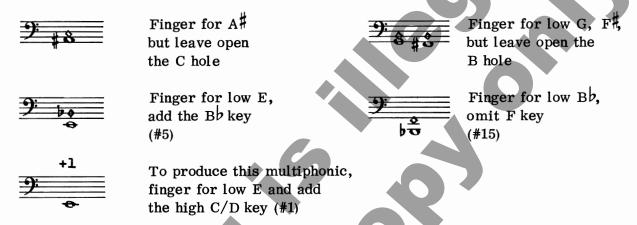
#### PERFORMANCE NOTES FOR THE BASSOONIST

# PRODUCING MULTIPHONICS OR "CHORDS"


Multiple overtone combinations, i.e., "chords" or sound clusters, used in Childs Play are produced either by a lipping down technique or by the use of special fingerings.

Notes to be lipped down for multiphonic production are indicated by an arrow. (Generally, multiphonics that are produced by fingering alterations are accomplished with little or no lip pressure change.)

Multiphonics produced by special fingerings are notated as follows: Finger for the note given, but omit or add the hole or key corresponding to the diamond shaped note above the standard note.



Out of range notes: These notes can be produced as follows:



# Childs Play

# for bassoon and piano

DURATION: ca. 9:45



CHILDS PLAY has been recorded on Advance Recordings

© Copyright 1974 by Highgate Press, Inc., a division of ECS Publishing Group. www.ecspublishing.com All rights reserved.









